

0

JULY

SEPT

OCT

AUG

NOV

DEC

JAN

FEB

MAR

APR

MAY

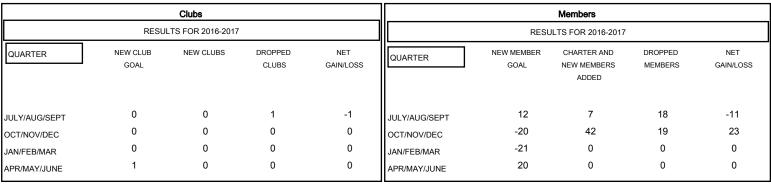
JUNE

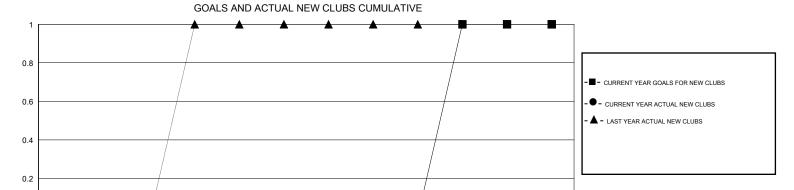
MONTHLY MEMBERSHIP PROGRESS REPORT

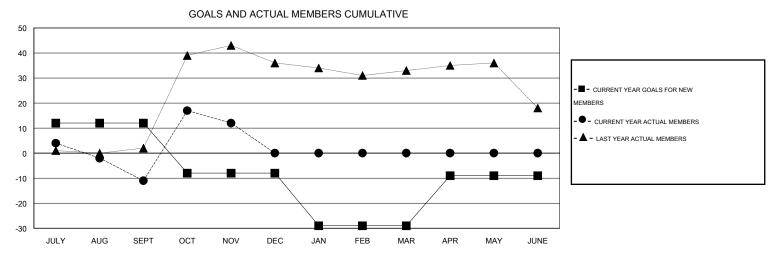
District 11 C2

Results as of: 11/30/2016

GMT: THOMAS MATNEY LOCATION MICHIGAN GMT CA 1







DROPPED CLUBS: 1		10 CLUBS OF 36 ADDED 1 OR MORE NEW MEMBERS	GENDER DISTRIBUTION MALE 638 (71.36%)		
DROPPED MEMBERS			FEMALE	256 (28.64%)	
DECEASED	10	CLICK HERE FOR HEALTH ASSESSMENT DATA			4-0
CLUB CANCELLED	0		FAMILY UNIT MEMBERS		150
OTHER	27		HEAD OF HOUSEHOLD		73
TOTAL	37		NON-HEAD OF HOUSEHOL	.D	77